06 Cautions

- 1 Please read the instructions carefully before using
- 2 Please use the correct voltage
- 3 Do not let water or other types of liquid into the machine to avoid failure
- 4 Do not use a machine with a broken timer
- 5 If you have not used the machine for a long time, please unplug the adapter from the socket
- 6 If the adapter is damaged, do not use it to avoid any potential risks
- 7 No longer than 600 seconds for a long time to avoid loss of product life
- 8 Eyes should not be exposed to light and prolonged exposure

Product Warranty

Thank you for your purchase of our products, for you to rest assured that the use of this product, better protection of your rights and interests, my company will comply with the General Administration of Quality supervision, Inspection and Quarantine on the basis of the implementation of after-sales service.

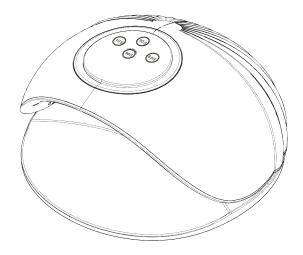
Outside the scope of service

- 1: Beyond the limited service or free maintenance period
- Failure to use, maintain, and store according to proper operating instructions resulting in failure or damage
- 3: The damage caused by human factors, such as operating errors, knock, input voltage is not suitable

Warranty records

Seria numb	Buying time	Maintenance time	The user discovers the problem	Problem verification	Agent

Nail dryer User Mauual



JMD-601

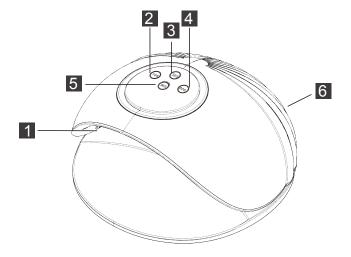
Make you more attractive

1 Packaging List 1 Nail Dryer

- 2 Adapter
- 3 User Manual

Function introduction

- 1 Infrared sensor default time 120 seconds
- 2 10 seconds time setting
- 3 30 seconds time setting
- 4 60 seconds time setting
- 5 99 seconds time setting
- 6 Adapter connection

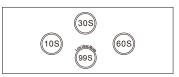


03 Product introduction

Designed for professional manicurists, it can quickly dry UV glue / extender / LED glue

04 Instruction for use

- Connect the power adapter with the lamp, please be sure to use the 24V 2A power adapter that is included in the package. If an incorrect power adapter is used the lamp will be damaged.
- Select timing by touching one of the 10S/30S/60/99S low heat model timing options depending on the gel you are using



3 Put your hands into the lamp, with nails facing upwards the infrared sensor will start automatically, The default setting time on this lamp is 120S. The lamp will shut off automatically when the time is up.

05 Specification parameters

- 1 39pcs UV LED Beads
- 2 Maximum power: 80W
- 3 Rated input: 100-240V; 50/60Hz
- Rated output: DC 24V/2A
- The size: 214*231*109mm
- 6 Wavelength: 365+405nm